

MOBILAIR Product Range for non-regulated markets

Portable Compressors M13 – M500-2
With the world-renowned SIGMA PROFILE

Max. flow rate 48 m³/min (1700 cfm)

www.kaeser.com

Made in Germany

The KAESER KOMPRESSOREN name has been synonymous with innovative products and efficient complete solutions for over 100 years. Established in 1919 by Carl Kaeser Senior as a machine workshop in the Bavarian town of Coburg, the company has since grown to become a world-leading manufacturer of compressors and compressed air systems. KAESER today relies on the production processes of tomorrow – the smart factory. This means that, in accordance with highly efficient Industrie 4.0 environments, the production of compressors, blowers, controllers and treatment components is both intelligent and fully networked, resulting in a production process that benefits from exceptional precision, optimised productivity and minimal delivery times. KAESER is represented throughout the world by a comprehensive network of subsidiaries and distribution partners in over 140 countries, whilst continuous customer dialogue supports ongoing improvement of all products and services. The result? Maximum reliability and efficiency with minimal maintenance requirement.

MOBILAIR – Portable compressors

Exceptionally versatile

MOBILAIR portable compressors from KAESER always impress with their exceptional versatility. Whether mobile or stationary, powered by combustion engine or electric motor, these portable powerhouses can be specifically adapted for any operation, thanks to their wide field of application.

Service-friendly with excellent access

Portable compressors are simple to operate and enable excellent accessibility to all maintenance-relevant components, making service work quick and efficient. KAESER also offers individual, customised maintenance contracts.

Tough performer

Kaeser's company slogan goes for every single model in the MOBILAIR range: More compressed air for less energy. KAESER offers portable compressors optionally equipped with engines capable of running on diesel with a high sulphur content, as well as operation in extreme ambient temperatures, high humidity levels and installation altitudes up to 4500 m above sea level.

Intuitive operation

Whether mechanically or electronically controlled, clear icons allow language-neutral navigation through the extensive menu options, making operation child's play – even in the fast-paced environment of a construction site.

Reliability with excellent value retention

MOBILAIR portable compressors are well equipped for the demands of heavy-duty and continuous operation in construction site environments. They also perform reliably and safely even under harsh climatic conditions. The stylish and durable rotomoulded polyethylene enclosure (availability dependent on model) makes MOBILAIR units especially rugged and ensures excellent value retention.








Innovation, ex works

The various ranges of MOBILAIR portable compressors are all manufactured at KAESER's headquarters in Coburg, Northern Bavaria. Equipped with the very latest technology, the recently modernised portable compressor plant boasts state-of-the-art equipment, including a TÜV-certified sound testing area for free-field sound level measurement, a premium powder-coating facility, highly automated inspection areas and efficient manufacturing logistics.

SIGMA airends: More compressed air for less energy

At the heart of every MOBILAIR system lies a premium-quality rotary screw airend featuring KAEAER's energy-saving SIGMA PROFILE rotors. Premium design, meticulous manufacturing and precision-aligned anti-friction bearings guarantee long service life and exceptional efficiency.

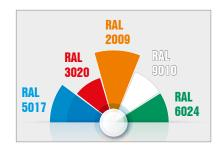






Petrol engine with electric starter

Compact models are equipped with environmentally friendly Honda petrol engines, which meet EU Stage V emissions standards. Convenient start-up at the turn of a key guarantees that the compressors are ready for immediate operation. The large 20-litre tank permits long refuelling intervals.



Special colours available for polyethylene enclosures

PE enclosures are readily available in the following special colours: blue – equivalent to RAL 5017, red – equivalent to RAL 3020, orange – equivalent to RAL 2009, white – equivalent to RAL 9010 and green – equivalent to RAL 6024. Other enclosure colours are available as cost options.



Aftercooler

Compact machines can be operated with an external condensate treatment system. The frame is delivered ready for connection, complete with an aftercooler and condensate separator for cool, condensate-free compressed air. A filter combination is also available to deliver technically oil-free compressed air.

Compact machines

Small, yet strong and versatile

Even the smallest MOBILAIR compressors are more than capable of powering pneumatic spades, breakers, drills, saws, screwdrivers, grinders, impact moles and sewer robots. The 15 bar version is ideal for trenchless laying of fibre-optic cables or for leakage tests. Available options include an external after-cooler for delivering cool, condensate-free compressed air, or an add-on filter combination for technically oil-free compressed air.



Model		Flow r	ate at working pr	ressure		Engine type	Rated engine power	Fuel tank capacity	Operating weight	Compressed air connection	Compressed air treatment ")
		100 psi 7 bar	145 psi 10 bar	190 psi 13 bar	215 psi 15 bar		kW	I	kg		
M13	m³/min	1.2	1.0	0.85		Honda	15.5	20	202	1 x G ½	A/F
IVI 13	cfm	42	35	30	-	GX 630	10.0	20	202	1 X G /2	Α/Γ
M 47	m³/min	1.6			1.0	Honda	45.5	00	004	1 × 0 1/	Δ/Γ
M17	cfm	57	-	-	35	GX 630	15.5	20	204	1 x G ½	A/F

^{*)} For description see page 16.

Lightweight - under 750 kg

Flexible transportation - without overrun brake

The unbraked, lightweight design provides exceptional flexibility. Since the unit weighs less than 750 kg, no overrun brake is required. These portable compressors can simply be pulled into position manually on the construction site. M 27 and M 31 models can also be specified with an optional 6.5 kVA generator.





Anti-Frost Control

Specially developed by KAESER for portable compressors, the Anti-Frost Control automatically adjusts operating temperature in relation to ambient. In combination with the optional tool lubricator, this feature prevents air tools from freezing up and therefore significantly extends service life.



PE enclosure

Made from rotomoulded polyethylene, this modern, double-walled sound enclosure ensures long-term value retention and is both corrosion- and scratch-resistant. In 2002, KAESER became the first compressed air systems manufacturer to offer portable compressor enclosures constructed from this robust material.




Accessibility

Despite their compact design, these units are equipped with wing doors or a wide-opening enclosure to allow simple and convenient access to the intelligently laid-out interior for maximum ease of maintenance.



Model		100 psi	e at working	175 psi	200 psi	Engine type	Rated engine power	Fuel tank capacity	Operating weight kg	Compressed air connection	Compressed air treatment *)	Optional generator
		7 bar	10 bar	12 bar	14 bar				3			
M 20	m³/min	2.0		_	_	Kubota	14.7	30	457	2 x G ¾	A	_
IVI ZU	cfm	71	-	-	-	D722	14.7	30	457	2 X G %	^	-
M 27	m³/min	2.6	2.1	1.9	1.6	Kubota	40.0	40	575	2 x G ¾	A/B/F/G	6.5 kVA
IVI Z1	cfm	92	74	67	57	D1105	18.2	40	5/5	2 X G %	A/D/F/G	O.S KVA
1104	m³/min	3.15	2.6	2.3	1.9	Kubota	00.7	40	500	00.2/	A / D / E / O	0.513/4
M31	cfm	110	92	81	67	D1105-T	23.7	40	580	2 x G ¾	A/B/F/G	6.5 kVA
	m³/min	5.0				Kubota	00.5	00	705	2 x G ¾		
M 50	cfm	180	-	-	-	V1505-T	32.5	80	735	1 x G 1	A	-

^{*)} For description see page 16.





Optional compressed air treatment

An aftercooler and a centrifugal separator ensure cool, condensate-free compressed air. In order to produce pure, dry compressed air to a defined quality class, additional air treatment components such as filters and heat recovery systems can also be specified.



Generator option

When the optional 8.5 or 13 kVA generator is specified, M 100 models are transformed into mobile energy providers, capable of supplying compressed air and electricity simultaneously. The generator can be switched as required between continuous operation (e.g. for welding applications) and energy-saving automatic cut-in mode.



M 57utility

The M 57utility can be set up on the loading bed of an HGV in order to save space. This portable power-house is designed and optimised for permanent operation from a loading bed and offers excellent accessibility to the control panel, fuel tank and oil level gauge from the front side of the unit.

Exceptional power and versatility

Durable all-rounders - with or without generator

The MOBILAIR portable compressors in this model series are exceptionally versatile. Optionally available with synchronous generators (M 100) and highly effective compressed air treatment components, they are also offered in a variety of working pressure variants, thereby ensuring that the perfect model is always available for every application.



Image: M70

Model		Flo	ow rate at wo	rking pressur	re		Engine type	Rated engine power	Fuel tank capacity	Operating weight		Compressed air treatment	
		100 psi 7 bar	125 psi 8.6 bar	145 psi 10 bar	175 psi 12 bar	200 psi 14 bar		kW	1	kg			
M 57	m³/min	5.6					Kubota	36	105	1020	2 x G ¾		_
IVI 97	cfm	200	-	-	-	-	V2403	30	105	1020	1 x G 1	-	-
M 57utility	m³/min	5.4		4.7			Kubota	36	105	1020	2 x G ¾	A	_
Wistuthity	cfm	190	-	165	-	-	V2403	30	105	1020	1 x G 1	^	-
M 70	m³/min	7.0		5.4			Kubota	43.3	105	1230	2 x G ¾	A/B/F/G	_
IVI /U	cfm	250	-	190	-	-	V2003-T	43.3	105	1230	1 x G 1	A/B/F/G	-
M 100	m³/min	10.6		8.5	7.2	6.4	Kubota	71.1	150	1480	3 x G ¾	A/B/F/G	8.5/13 kVA
IVI TOO	cfm	375	-	300	255	225	V3800-DI-T	/ 1.1	130	1400	1 x G 1 ½	A/D/F/G	0.0/ 13 KVA

^{*)} For description see page 16.

Efficient powerhouses

Impressive efficiency thanks to innovative compressor controller

The SIGMA CONTROL SMART and SIGMA CONTROL MOBIL compressor controllers are simple to operate and provide perfect coordination between the drive engine and compressor package, significantly enhancing fuel efficiency on MOBILAIR units.

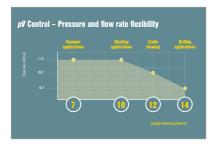


Image: M235



SIGMA CONTROL MOBIL

The Sigma Control Mobil controller provides exceptionally intuitive operation, since the system can be operated using just three buttons. Infinitely adjustable pressure settings can be made using the simple arrow keys and take effect immediately. Using state-of-the-art electronic engine management, this advanced compressor controller ensures optimum compressed air availability, fuel efficiency and reduction of exhaust gases.



pV Control

Thanks to pV Control, maximum pressure (p) – adjustable in steps of 0.1 bar – directly influences the maximum possible flow rate (V), thereby providing even greater flexibility in terms of both pressure and flow rate. This feature is particularly beneficial when working with longer hose lines.




MOBILAIR with Mercedes-Benz

The M 250 and M 450 are the largest oil-cooled rotary screw compressors in the MOBILAIR family. Delivering flow rates up to 48.1 m³/min, the M 450 is the pinnacle of the range. This portable powerhouse impresses with its highest possible levels of efficiency and energy-saving, whilst providing maximum performance and reliability. Special solutions for high-altitude installations are also available.



Model			Flow ra	ate at work	king pressi	ure			Engine type	Rated engine power	Fuel tank capacity	Operating weight		Compressed air treatment	Generator option
	Pressure range to		100 psi 7 bar		125 psi 8.6 bar	145 psi 10 bar	175 psi 12 bar	200 psi 14 bar		kW	I	kg			
M 135 pV	-	m³/min cfm	-	-	-	130 460	pV	10.5 370	Deutz TCD 2013 L04	122	200	2500	3 x G ¾ 1 x G 2	A/B/F/G	23 kVA
M 170	-	m³/min cfm	-	-	17 600	15.5 550	13.5 475	11.5 405	Deutz TCD 2012 L06	128	200	2600	3 x G ¾ 1 x G 2	A/B/F/G	-
M210	-	m³/min cfm	21.2 750	-	19.7 700	18.0 640	-	-	Caterpillar C 6.6 ACERT	146	420	3220	1 x G ¾ 2 x G 2	A/F	-
M 235	-	m³/min cfm	-	-	23.3 825	22.6 800	19.8 700	18.1 640	Cummins QSB 6.7	201	420	3140	1 x G ¾ 2 x G 2	A/F	-
M 250	-	m³/min cfm	-	-	26.3 930	25.0 885	22.5 795	20.0 705	Mercedes-Benz OM 926 LA	210	250	3400	3 x G ¾ 1 x G 2	A/B/F/G	-
8	8.6 bar 125 psi	m³/min cfm	48.1 1700	pV	44.6 1575	-	-	-	Mercedes-Benz	360	900	6350	1 x G 2 ½	A/F	_
IVI 450	14 bar 200 psi	m³/min cfm	43.9 1550		р	v		37.7 1330	OM 406 LA	300	500	0000	2 x G 1	Α/Γ	-

^{*)} For description see page 16.





Versatility in action

KAESER's e-power units are particularly versatile. They are ideally suited for bridging maintenance work on industrial stations, as well as for varied use as rental systems.



Compressed air treatment

An aftercooler and a centrifugal separator ensure cool, condensate-free compressed air. In order to produce pure, dry compressed air to a defined quality class, additional air treatment components such as filters and heat recovery systems can also be specified.



DUAL Control

When a system is equipped with the optional DUAL Control, the desired cut-in and cut-out pressure can be easily adjusted via the controller. Information about the prevailing air network pressure is sent to the machine (via an additional quick coupling) where it is processed for control and regulation purposes.

e-power: Eco-friendly and quiet

The alternative drive system for portable compressors

Portable compressors from the MOBILAIR e-power series truly come into their own wherever an electrical power connection is available. Their whisper-quiet electric drive makes them the perfect choice for use in low emission and noise protection zones. Compressed air applications inside buildings or tunnels are possible thanks to the compressors' exhaust-free drive.



Model				e at working p 60Hz upon re				Electric motor (400V)	Rated motor power	CEE power socket	Operating weight	Compressed air connection	Optional compressed air treatment ')
		100 psi 7 bar	145 psi 10 bar	175 psi 12 bar	190 psi 13 bar	200 psi 14 bar	215 psi 15 bar		kW	А	kg		
M 40F	m³/min	1.2	1.0	0.9	0.85		0.75	0:	7.5	00	407	4 V O 1/	A/F
M 13E	cfm	42	35	32	32 30		27	Siemens	7.5	32	187	1 X G ½	A/F
M 27E	m³/min	2.6		_	_			Siemens	15	32	530	2 x G ¾	A/B
IVI 27 E	cfm	92	-	-	-	-	-	Siemens	15	32	530	2 X G %	A/D
M 31E	m³/min	3.15	2.6	2.3		1.9	_	Siemens	22	63	585	2 x G ¾	A/B
MISIE	cfm	110	92	81	-	67	-	Sierrieris	22	03	500	2 X G %	A/D
M 50E	m³/min	5.0	3.8	_				Siemens	25	63	690	2 X G ¾,	A
IN SUE	cfm	180	135	-	-	-	-	Sierrieris	20	03	090	1 x G 1	_ ^
M 250E	m³/min	25.0	20.4			16.2	_	Siemens	132	_	3150 - 3380	DN80	A/F
IVI 25UE	cfm	885	720	-	-	570	-	Siemens	132	-	3100 - 3360	DINOU	A/F
M 255E	m³/min		24.7	19.9				Siemens	160		3660 - 3685	DN80	A/F
IVI ZOOE	cfm	-	875	705	-	-	-	Sierriens	100	-	3000 - 3003	טסאום	A/F

^{*)} For description see page 16.

OILFREE.AIR

Industrial dry-runners - Proven performers, even under extreme ambient conditions

The M 500-2 combines all the advantages of a two-stage, oil-free compression, stationary rotary screw compressor with those of a mobile unit for highest compressed air delivery volumes and quality with unrivalled flexibility. Pressure is adjustable up to 10.3 bar. For industrial applications with high-volume air demand, the M 500-2 ensures a continuous supply of compressed air when maintenance or conversion work is required. Mounted on an auxiliary chassis or on skids, this compressed air colossus can be transported easily, wherever it is needed.







Continuous operation or standby

Thanks to its generously sized fuel tank, the M 500-2 can operate throughout two consecutive shifts and, when connected to an external tank, can even run in continuous operation. For use as a standby, the M 500-2 is equipped with battery trickle charging and heating for instantaneous operation.



Suitable for refinery use

The M 500-2 is equipped as standard with a certified spark arrestor for refinery applications. In addition, the engine shut-off valve automatically shuts down the unit upon intake of combustible gases, guaranteeing maximum safety.



An unbeatable team player

As a true team-player, a single M 500-2 rarely operates alone. Equipped with a connection for an external start signal from a master controller, the second machine starts up immediately when needed, thereby ensuring exceptional reliability and safeguarding sensitive production processes.



Model		Flow rate at wo	orking pressure		Engine type	Rated engine power	Fuel / AdBlue tank capacity	Operating weight	Compressed air connection	Compressed air treatment *)
		100 psi 7 bar	125 psi 8.6 bar	150 psi 10.3 bar		kW	I	kg		
M 500 0	m³/min	45.8	n1/	38.0	Caterpillar	400	040 / 44 5	11000	1 x DN80	Δ.
M 500-2	cfm	1600	pV	1340	C18	429	940 / 44.5	11800	1 x G1	A

^{*)} For description see page 16.

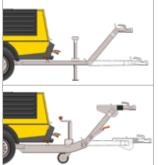
MOBILAIR options

StandardOption

M13/M15/M17
M 20
M27 / M31
M 50
M57
M 57 utility
M 70
M 100
M135/M170
M210/M235
M250
M450
M 500-2
M 13E
M27E/M31E
M 50E
M250E / M255E

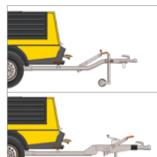
Chassis

Manually towable	•	-	-	-	-	-	-	-	-	-	-	-	-	•	-	-	-
Unbraked	-	•	•	•	-	-	-	0	-	•	0	•	•	-	•	•	-
Braked	-	0	0	0	•	-	•	•	•	-	•	-	-	-	0	0	-
Height-adjustable tow bar	-	•	•	•	•	-	•	•	•	•	•	•	•	-	•	•	-
Fixed tow bar	-	0	0	0	0	-	0	0	0	-	0	-	-	-	0	0	-
Stationary version	0	0	0	0	0	-	0	0	0	0	0	0	-	0	0	0	-
Skids	-	0	0	0	0	•	0	0	0	0	0	0	0	-	0	0	•



Height-adjustable tow bar without overrun and parking brake

Height-adjustable tow bar with overrun and parking brake



Fixed tow bar without overrun brake, with parking brake





Stationary



Skids

Compressed air treatment

<u> </u>																	
Anti-Frost Control	-	•	•	•	•	•	•	•	-	-	-	-	-	-	•	•	-
Compressed air aftercooler	0	0	0	0	-	0	0	0	0	0	0	0	•	0	0	0	•
Microfilter combination	0	-	0	-	-	-	0	0	0	0	0	0	-	0	0	0	0
Reheating	-	-	0	-	-	-	0	0	0	-	0	-	-	-	0	-	-

System A

- Cool
- Condensate-free



Cool, condensate-free compressed air (100 % saturated), for compressed air tools and temporary replacement of stationary compressors

System F

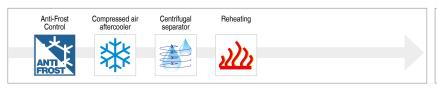
- Cool
- Condensate-free
- Filtered



Cool, condensate-free compressed air (100 % saturated), free from contaminant particles and technically oil-free in accordance with applicable regulations ')

System B

- Warmed
- Dried



Dried compressed air, reheated to a min. of 20 °C, for working at sub-zero temperatures and with longer compressed air lines

System G

- Warmed
- Dried
- Filtered



Dried compressed air, reheated to a min. of 20 °C, free from contaminant particles and technically oil-free in accordance with applicable regulations ')

Additional compressed air treatment systems are available. Please contact KAESER for further details.

[&]quot;) Additional technical contract terms and guidelines for civil engineering structures (ZTV-ING)

MOBILAIR options

StandardOption	M13/M15/M17	M20	M27 / M31	M50	M57	M57utility	M 70	M100	M135 / M170	M210 / M235	M250	M450	M500-2	M 13E	M27E / M31E	M 50E	M250E / M255E
Generator							_			<							
6.5 kVA	-	-	0	-	-	-	-	-	-	-	-	-	-	-	-	-	-
8.5 kVA	-	-	_	-	-	-	-	0	-	-	_	-	-	-	-	-	-
13 kVA	-	-	_	-	-	-	-	0	-	-	_	-	-	-	-	-	-
Generator panel cover	-	-	-	-	-	-	-	0	-	-	-	-	-	-	-	-	-
Equipment																	
Special colour	0	0	0	0	0	0	0	0	0	0	0	0	0	0	0	0	0
PE enclosure	•	0	0	0	-	-	-	-	-	-	-	-	-	•	0	0	-
SIGMA CONTROL MOBIL	-	-	-	-	-	-	-	-	•	-	•	-	•	-	-	-	-
SIGMA CONTROL SMART	-	-	-	-	-	•	-	-	-	•	-	•	-	-	•	•	•
Control panel cover	-	-	_	-	0	•	0	0	•	•	•	•	•	-	•	•	•
Battery isolation switch	-	0	0	0	0	•	0	0	•	•	•	•	•	-	-	-	-
Tool lubricator	-	0	0	0	0	0	0	0	-	-	-	-	-	-	0	0	-
Check valve (Standard from 10 bar)	0	-	0	•	•	•	•	•	•	•	•	•	•	•	•	•	•
Tool compartment	-	-	0	•	•	-	•	•	-	-	-	-	-	-	•	•	-
Hose reel	-	0	0	0	0	-	0	-	-	-	-	-	-	-	0	0	-
Document bag	-	0	0	0	0	0	0	0	•	•	•	•	•	-	0	0	•
Water separator for fuel	-	0	0	0	0	•	•	•	•	•	•	•	•	-	-	-	-
Spark arrestor	-	0	0	0	0	0	0	0	0	0	0	0	•	-	-	-	-
Engine shut-off valve	-	0	0	0	0	-	0	0	0	0	0	0	•	-	-	-	-
Closed floor pan	-	•	0	0	0	•	0	0	0	-	0	-	•	-	0	0	•
Low-temperature version	-	0	0	0	0	0	0	0	0	0	0	0	0	-	0	0	0









Added value for MOBILAIR



Compressed air aftercooler

The compressed air is cooled to 7 °C above ambient temperature. Installed at an angle, the aftercooler facilitates drainage of the condensate, which is then evaporated by the hot engine exhaust gases.



Hose reel

The hose reel holds 20 m of lightweight hose, which does not have to be fully reeled out in order to carry out work. Proper storage increases the availability of the connected tool.



Genuine KAESER parts

Genuine KAESER parts are field-tested for exceptional reliability and durability. All KAESER maintenance and spare parts therefore provide assured quality. Combined as practical kits, everything is ready at hand whenever needed, thereby ensuring maximum compressor availability.



Microfilter combination

In order to produce compressed air to a defined quality class, additional treatment components can be specified in addition to the aftercooler and centrifugal separator, such as a filter combination for technically oil-free compressed air.



Hoses + hose lubricators

Recommended accessories for compressors without a tool lubricator, or for compressors with an integrated tool lubricator where the distance to the tool is greater than 20 m, or if there is a difference in height between the compressor and the tool.



Financing

Cutting-edge technology – with no investment costs. Tailored financing plans are available.



Plate-type heat exchanger

A plate-type heat exchanger can be installed for reheating the compressed air. On models M 100 to M 170, the compressed air discharge temperature can be flexibly adjusted as per requirements.



Service

KAESER's global service organisation ensures a dependable supply of quality compressed air with fast, computer-aided dispatch of spare parts. KAESER also offers individual, customised maintenance contracts.



Warranty programme

KAESER AIR PROTECTION MOBIL allows you to extend your warranty – upon registration – for a further 2 years without any complicated contract negotiations (up to a maximum of 2,000 operating hours). And the best part: during the warranty period, there is no additional expense besides standard maintenance costs.

Air tools

Model	Impact rate	Air consump- tion *)	Chuck - shank	Weight	Impact force	Weighted sum acceleration value **)	Power/weight ratio
	Strokes/min	m³/min		kg	Joules	m/s²	W/kg

Breakers

With hand grip

H 60	2142	0.4	S19x50	a)	6	12	5.5	71.5
H 95	1596	0.6	S22x82.5	b)	9.6	34	7.4	94.1
H 130	1452	0.6	S22x82.5	b)	12	40	6.6	80.5

With hand grip (vibration damped)

H 110 V	1596	0.8	S22x82.5	С	11	34	5.2	82.1

With T-grip (vibration damped)

AH 150 V	1452	0.6	S22x82.5	d)	17	40	6.3	57.2
AH 180 V	1070	0.6	S26x108	d)	17.9	50	7.7	49.9
AH 200 V	1194	1.1	S26x108	d)	20.8	50	6.5	47.8
AH 240 V	1356	1.1	S28x152	d)	26.2	65	7.1	56.1
AH 280 V	1314	1.1	S32x152	d)	28	77	6	60.3

^{*)} at 6 bar, **) as per ISO28927-10



Image: H 95



Image: AH 180 V

Hammer drills

With hand grip

•	•								
BH 8	3660	0.5	S19x82.5	a)	8.6	8.5	15.4	53.3	
BH 8	3660	0.5	S22x82.5	a)	8.6	8.5	15.4	53.3	

With T-grip

BH 16	2440	1.6	S22x108	e)	18.9	30	19.0	47.2
BH 21	2740	2.1	S22x108	e)	24.4	40	17.7	59.6

With T-grip (vibration damped)

BH 16 V	2440	1.6	S22x108	e)	22.9	30	10.6	39.0

^{*)} at 5 bar, **) as per ISO28927-10

Image: BH 16 V

Chisels

Matching chisels are available separately: Pointed chisel, flat chisel, scaling chisel, spade chisel

Drill bits

Matching drill bits are available separately: Monobloc bit, cone drill rod, core bit

Tool lubricator

Model	Weight kg	Length mm	Oil capacity I	Max. working pressure bar	
SO 10	6	370	1.4	9	



Image: incl. optional stands

a) Retaining cap, b) Retaining pin, c) Cross cap, d) Locking retaining cap, e) Retaining clip

The world is our home

As one of the world's largest manufacturers of compressors, blowers and compressed air systems, KAESER KOMPRESSOREN is represented throughout the world by a comprehensive network of wholly owned subsidiaries and authorised distribution partners in over 140 countries.

By offering innovative, efficient and reliable products and services, KAESER KOMPRESSOREN's experienced consultants and engineers work in close partnership with customers to enhance their competitive edge and to develop progressive system concepts that continuously push the boundaries of performance and technology. Moreover, decades of knowledge and expertise from this industry-leading systems provider are made available to each and every customer via the KAESER group's advanced global IT network.

These advantages, coupled with KAESER's worldwide service organisation, ensure that every product operates at the peak of its performance at all times, providing optimal efficiency and maximum availability.



